

SDG 16 Reporting Platform (UNDP) 16.3.3, 16.6.2, 16.7.1b&c, 16.7.2

1 ^{Mu} ery Ř*†††	2 HUMBER	3 6000 ///	4 EDUCATION	5 country	6 CLEAN WATER INDI SAMITATION INDI SAMITATION
7 BEREMARK	8 GOOD JOBS AND ECONOMIC SROWTH	9 INKEVATION AND INFERSTRUCTURE	10 REDUCED REQUARITIES	11 SUSTANATILE ETTES	12 RESPONSERE CONSUMPTION
13 climate	14 UPT BELOW	15 UTE OK LAND	16 Jeans and Jestice	17 PARTNERSHIPS FOR THE DRAAS	THE GLOBAL GOALS The Subar Bele Destrument

04 November 2020

sdg16indicators@undp.org



UNDP SDG 16 GUSTODIAN INDICATORS



16.3.3

Access to dispute resolution mechanisms



16.6.2

Satisfaction with public services



16.7.1c

16.7.1b

Inclusive

representation in the public service

Inclusive representation in the judiciary



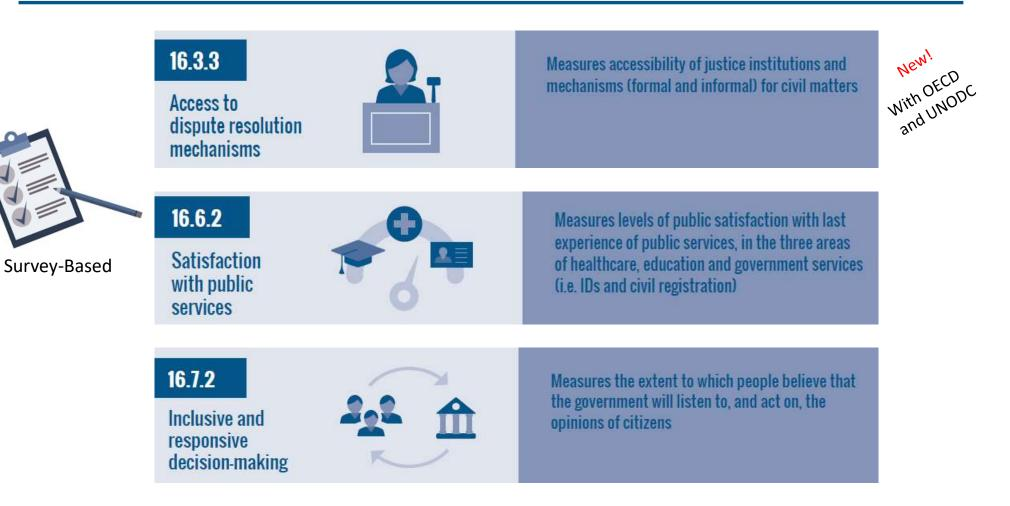
16.7.2

Inclusive and responsive decision-making



UNDP SDG 16 CUSTODIAN INDICATORS





SDG 16 Survey Initiative

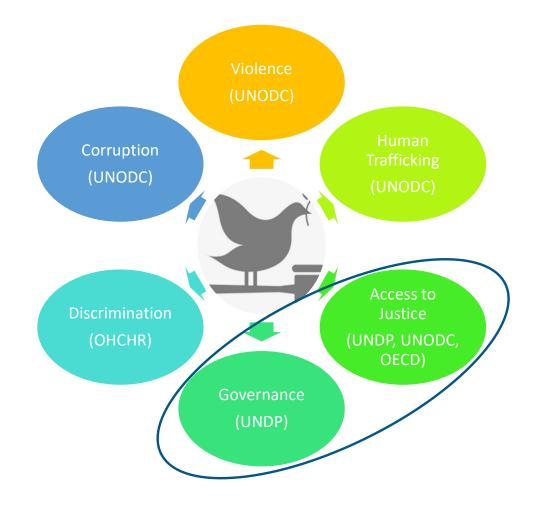
- "SDG 16 Survey Module" by UNDP, UNODC and OHCHR: to integrate survey modules in on-going household surveys
- Nine SDG 16 indicators draw on population surveys
- Population surveys = good data source: high data quality, disaggregation
- Challenge for NSOs: regular implementation comes with high costs







SDG 16 Survey Modules





United Nations Office on Drugs and Crime

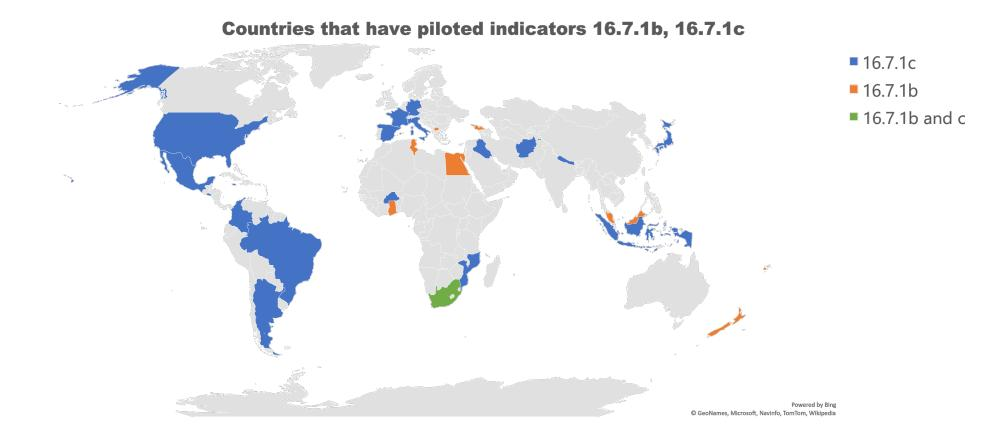
UNDP SDG 16 CUSTODIAN INDICATORS







Pilots for indicators 16.7.1b and 16.7.1c



UNDP SDG 16 GUSTODIAN INDICATORS



	Access to Justice	Satisfaction	Public Service	Judiciary	Decisior Making
Sex					AND
Age			ANN ANN	No. of Contraction of	AND A DECEMBER OF A DECEMBER O
Disability Status	NUMA KANA			ALL AND A	
Education Level					
Ethnicity	NUMBER OF STREET, STRE				
Migration Background	NUM N				
Type of resolution mechanism	NUM CAN				
Place of Residence					AND
Income					AND
Nationally relevant population groups					
Administrative Level					
Occupational Categories					
Types of positions					
Level of Court					



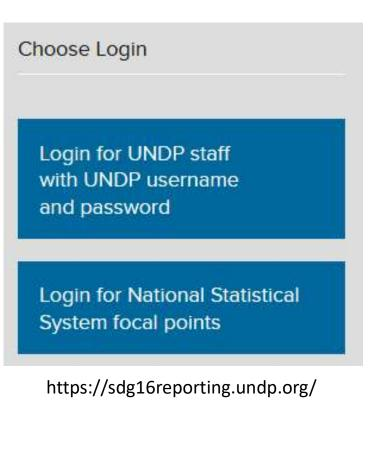
UNDP's SDG 16 Data Reporting Platform





Data Reporting Platform

- For all five indicators
- Direct access and data input by NSOs
- Annual reporting calendar

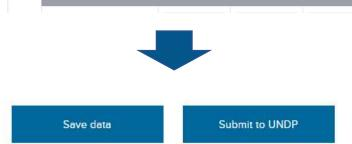




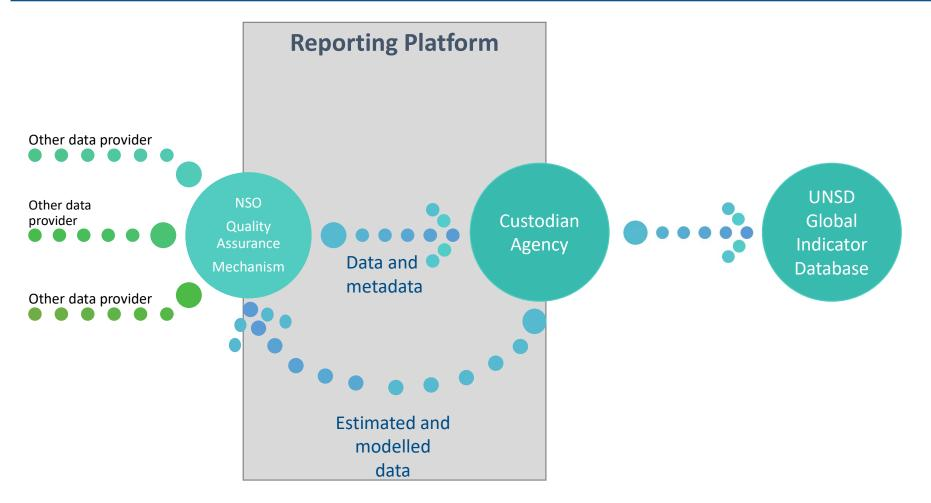
Data Reporting Platform

×	Welcome	0			Data fields	to fields			
***	SDG 16.6.2 Satisfaction with public services		Metadata fields		Data lielus				
(Å) (Å)	SDG 16.7.1b Inclusive representation in the public service SDG 16.7.1c		Source	→		% positive responses on the	% positive responses on the	Average % positive responses on	
4 ⁻ 2	Inclusive representation in the judiciary SDG 16.7.2 Inclusive and responsive decision-making		Year of data collection:			first question ("have a say")	second question ("influence")	both questions combined	
0	Focal Points		Data source(s) used for this indicator:		Total / National:				
\square	Contact Us	el.		<i>li</i>	Sex				

- Additional Information on each indicator is provided
- NSOs can directly send queries to UNDP
- There is a downloadable version of the data entry forms
- Information can be consulted by other individuals in the NSO as long as they have login and password
- Information can be corrected



Data flows and the reporting platform





Role of Custodian Agencies



Help ensure comparability



Support capacity development of data producers and users



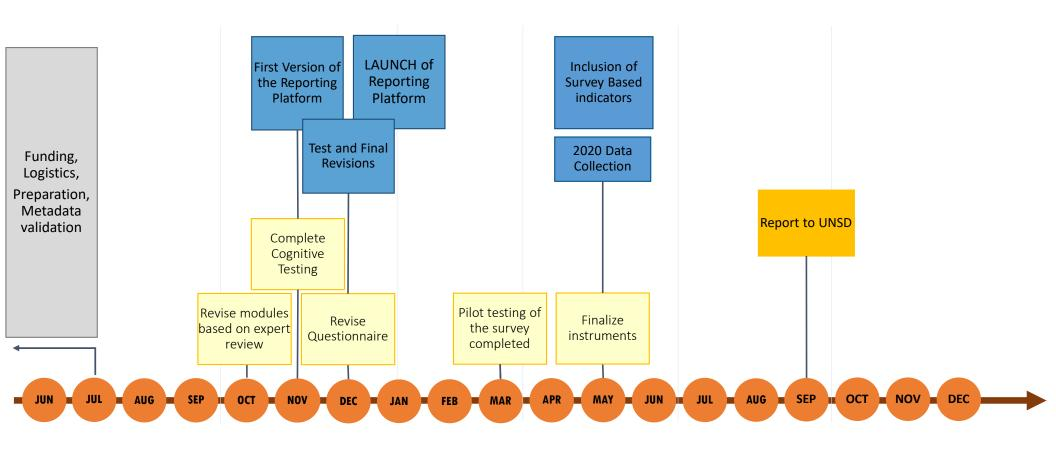
Compute regional and global aggregates



Provide data for the global SDG indicator database



Timeline



THANK YOU!

UNDP Oslo Governance Centre

Aparna Basnyat <u>aparna.basnyat@undp.org</u>

Mariana Neves <u>mariana.neves@undp.org</u>